

# Geometry Art Vasily Kandinsky

## Review: Make sure you know the definition of and can draw each of the geometric figures below.


Line Line segment Point Ray Acute angle Obtuse angle Right angle Reflex Angle Equilateral triangle Obtuse isosceles triangle Right isosceles triangle Obtuse scalene triangle

Right scalene triangle Square Rectangle Trapezoid Parallelogram Rhombus Parallel lines / line segments Perpendicular lines / line segments Intersecting lines / line segments

# Many famous artists applied geometry to their works of art.

Vasily Kandinsky is well known for including geometric elements in his abstract pieces. Continue through the slideshow to learn about Kandinsky and analyze some of his famous pieces.

You will then apply Kandinsky's techniques to create your own geometric abstract art.



What geometric shapes do you see in this painting?

What images do you see?



What geometric shapes do you see in this painting?

What images do you see?



What geometric shapes do you see in this painting?

What images do you see?



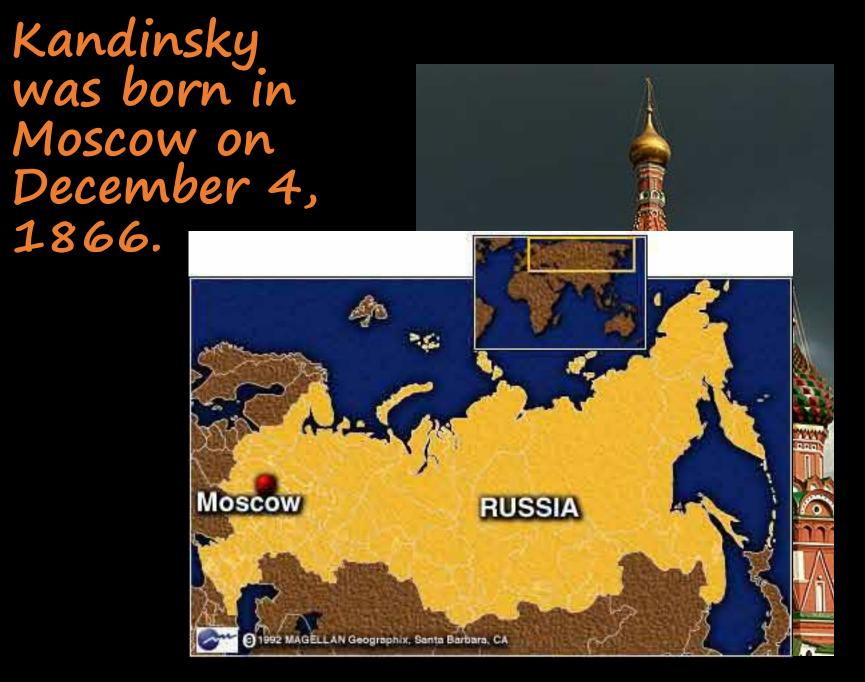
What geometric shapes do you see in this painting?

What images do you see?



• Vasily Kandinsky was born in Russia.

He is credited as a leader of abstraction in painting in the early 20th century.






This is an early painting he did as a boy. Notice how this work is different than his later works. Look at his use of color.

### Two events influenced Kandinsky's art:

### 1. Claude Monet's Hays



2. Hearin*g* Wagner's *Lohengrin* at the Bolshoi Theatre.

<u>https://youtu.be/-tCr-</u> <u>Yo-RZI</u>



#### Kandinsky's artwork show a connection between music and color.


 By the first decade of the 20th century (1900-1910), his status rose to the father of abstract art.



- He began to use color to express emotion.
- What emotions do you think he had or do you feel yourself when looking at this piece?



#### He became friends with other painters of the time, such as Paul Klee.







# Paul Klee





What is similar about Kandinsky's and Klee's art? What is different?

# Kandinsky



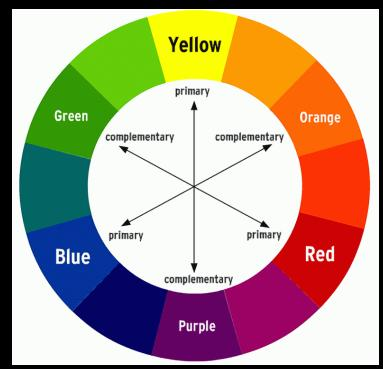


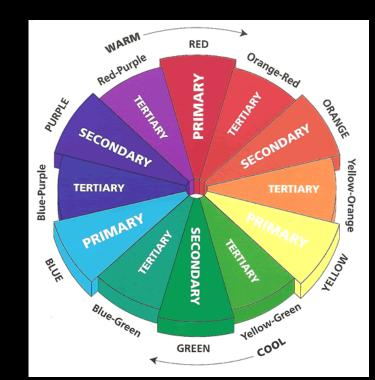
- Kandinsky started teaching art in the 1920s. He taught at an art school in Germany.
- During World War II, the Nazis confiscated 57 Kandinsky paintings.
- Kandinsky died of cerebrovascular disease in Neuilly-sur-Seine, France, on December 13, 1944.











## Kandinsky Art Project

#### Your art must include at least one of each of the following:

Line

Line segment

Point

Ray

Acute angle

Obtuse angle

Right angle

**Reflex Angle** 

Equilateral triangle

Obtuse isosceles triangle

Right isosceles triangle

Obtuse scalene triangle

Right scalene triangle

Square

Rectangle

Trapezoid

Parallelogram

Rhombus

Parallel lines / line segments Perpendicular lines / line segments Intersecting lines / line segments

Circle

Now it's your turn to create your own Kandinsky style abstract art.

1. Use any medium of art (paint, crayons, color pencils, watercolor, ripped construction paper, iPad/tablet art app, etc.)

2. Your art can be any size.

- 3. You need to include at least one of each geometric figure listed on the left. Keep in mind that many of the figures will count toward another figure. For example, by drawing 2 intersecting line segments, you're also drawing an acute and obtuse angle.
- 4. Kandinsky used a lot of color. Look back at the images in the PowerPoint to see how he used color and geometric shapes in his design.
- 5. BE CREATIVE and HAVE FUN!